

DVMSA28 Series

HIGH RELIABILITY HYBRID EMI FILTERS

DESCRIPTION

The DVMSA28 series of hybrid EMI filters is operable over the full military (-55 °C to +125 °C) temperature range with no power derating. The DVMSA28 EMI filter is designed to filter conducted emissions of DVSA series DC-DC converters.

These filters are designed and manufactured in a facility qualified to ISO9001 and certified to MIL-PRF-38534 and MIL-STD-883.

This product may incorporate one or more of the following U.S. patents:

5,784,266 5,790,389 5,963,438 5,999,433 6,005,780 6,084,792 6,118,673

FEATURES

- High Reliability
- Wide Input Voltage Range: 0 to 50 Volts per MIL-STD-704
- Up to 0.8 Amp Maximum Current
- 40 dB Minimum Attenuation at 500 kHz
- Industry Standard Pinout
- High Input Transient Voltage: 80 Volts for 1 sec per MIL-STD-704A
- Precision Projection Welded Hermetic Package
- Custom Versions Available
- Additional Environmental Screening Available
- Meets MIL-STD-461C and MIL-STD-461D EMC Requirements
- Protects Against Conducted Susceptibility Specified in MIL-STD-461C, CS01 and CS02
- MIL-PRF-38534 Element Evaluated Components




Figure 1 – DVMSA28 EMI Filter (Not To Scale)



SPECIFICATIONS (T_{CASE} = -55°C to +125°C, V_{IN} = +28V ± 5%, Full Load, Unless Otherwise Specified)

ABSOLUTE MAXIMUM RATINGS			
Input Voltage (Continuous)	50 V _{DC}	Storage Temperature	-65°C to +150°C
Input Voltage (Transient, 1 second)	80 Volts	Lead Solder Temperature (10 seconds)	300°C
Output Current	0.8 Amps	Weight (Maximum)	11 Grams
Power Dissipation (Full Load, T _{CASE} = +125°C)	0.18 Watts		

Parameter	Conditions	DVMSA28			Units
raiailletei	Conditions	Min	Тур	Max	Units
STATIC					
INPUT	Continuous	0	28	50	V
Voltage ²	Transient, 1 sec	-	-	80	V
Current ^{1,2,3}	Continuous	0	-	0.8	Α
OUTPUT Voltage ²	Continuous	$V_{OUT} = V_{IN} - (I_{IN} \times R_{DC})$		V	
Current ^{2,3}	Continuous	0	-	0.8	Α
DC RESISTANCE	Continuous	-	-	280	mΩ
POWER DISSIPATION ²	Continuous	-	-	0.18	W
NOISE REJECTION	f = 500 kHz	40	-	-	dB
CAPACITANCE	Pin to Case	10	-	30	nF
ISOLATION	Any Pin to Case, 500 V _{DC}	100	-	-	ΜΩ
MTBF (MIL-HDBK-217F)	AIF @ T _C = 55°C	-	3.15	-	MHrs

Notes: 1. Derate linearly to 0 at 135°C.

- Verified by qualification testing.
 Rated current applies at any voltage.

BLOCK DIAGRAM

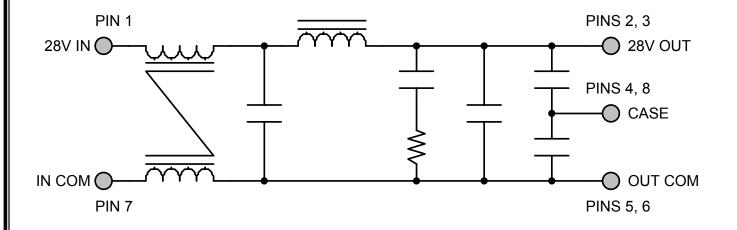


Figure 2



CONNECTION DIAGRAM

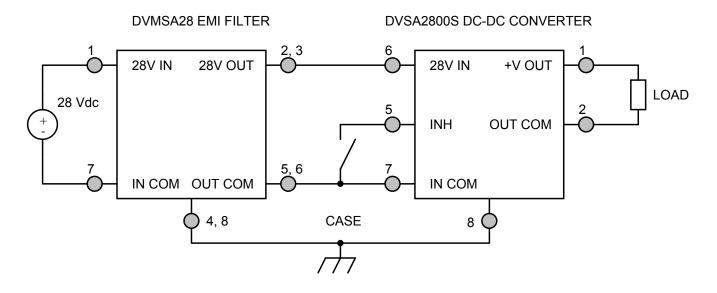


Figure 3 – DVMSA28 EMI Filter Hookup with Single Converter

EMI PERFORMANCE CURVES

 $(T_{CASE} = 25^{\circ}C, V_{IN} = +28V \pm 5\%, Full Load, Unless Otherwise Specified)$

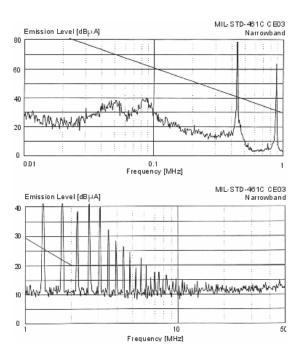


Figure 4 – MIL-STD-461C DVSA2800D Without EMI Filter

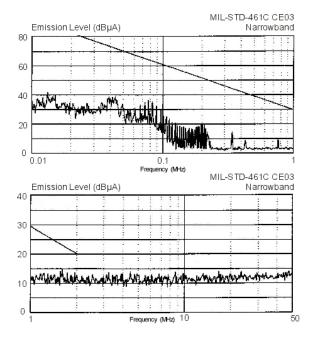


Figure 5 – MIL-STD-461C DVSA2800D With DVMSA28 EMI Filter



EMI MEASUREMENT METHODS CONNECTION DIAGRAMS

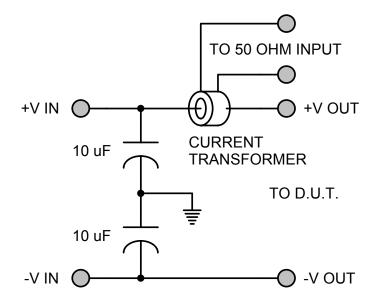


Figure 6 – MIL-STD-461C Measurement Method (Feedthrough Capacitor)

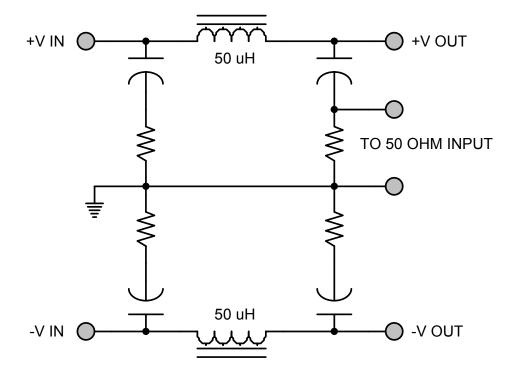
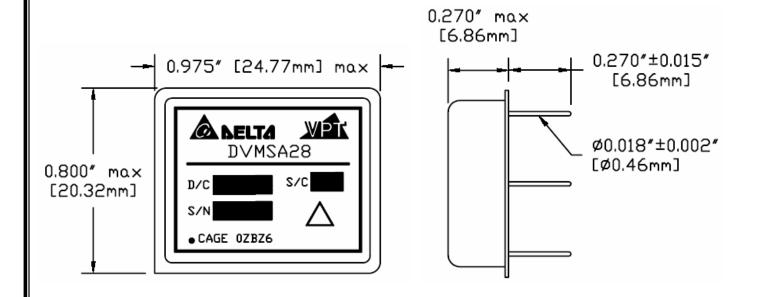


Figure 7 – MIL-STD-461D Measurement Method (LISN)



PACKAGE SPECIFICATIONS



TOP VIEW

0.600" [15.24mm] 0.100" [2.54mm] 0.300" [7.62mm] 0.100" [2.54mm] 0.100" [2.54mm] 0.100" [2.54mm] BOTTOM VIEW

SIDE VIEW

PIN	FUNCTION	
1	28V IN	
2	28V OUT	
3	28V OUT	
4	CASE	
5	OUT COM	
6	OUT COM	
7	IN COM	
8	CASE	

Figure 8 – Package and Pinout (Dimensional Limits are ±0.005" Unless Otherwise Stated)



PACKAGE PIN DESCRIPTION

Pin	Function	Description		
1	28V IN	Positive Input Voltage Connection		
2, 3	28V OUT	Positive Output Voltage Connection		
4, 8	CASE	Case Connection		
5, 6	OUT COM	Output Common Connection		
7	IN COM	Input Common Connection		



ENVIRONMENTAL SCREENING (100% Tested Per MIL-STD-883 as referenced to MIL-PRF-38534)

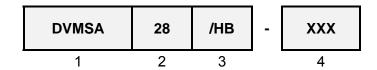
Screening	MIL-STD-883	Standard (No Suffix)	Extended /ES	HB /HB	Class H /H	Class K /K
Non- Destructive Bond Pull	N/A – Products do not contain Wirebonds	N/A	N/A	N/A	N/A	N/A
Internal Visual	Method 2017, 2032 Internal Procedure	•	•	•	•	•
Temperature Cycling	Method 1010, Condition C Method 1010, -55°C to 125°C		•	•	•	•
Constant Acceleration	Method 2001, 3000g, Y1 Direction Method 2001, 500g, Y1 Direction		•	•	•	•
PIND	Method 2020, Condition A ²					•
Pre Burn-In Electrical	100% at 25°C					•
Burn-In	Method 1015, 320 hours at +125°C Method 1015, 160 hours at +125°C 96 hours at +125°C 24 hours at +125°C	•	•	•	•	•
Final Electrical	MIL-PRF-38534, Group A ¹ 100% at 25°C	•	•	•	•	•
Hermeticity	Method 1014, Fine Leak, Condition A Method 1014, Gross Leak, Condition C Dip (1 x 10 ⁻³)	•	•	•	•	•
Radiography	Method 2012 ³					•
External Visual	Method 2009	•	•	•	•	•

Notes:

- 100% R&R testing at -55° C, $+25^{\circ}$ C, and $+125^{\circ}$ C with all test data included in product shipment. PIND test Certificate of Compliance included in product shipment. 1.
- 2.
- Radiographic test Certificate of Compliance and film(s) included in product shipment. 3.



ORDERING INFORMATION



(1) (2) (3)

Product Series	Nominal Input Voltage		t sorios III scropnina Landa		Additional Screening Code
DVMSA	28	28 Volts	None /ES /HB /H /K	Standard Extended HB Class H Class K	Contact Sales

Notes: 1. Contact the VPT Inc. Sales Department for availability of Class H (/H) or Class K (/K) qualified products.

2. VPT Inc. reserves the right to ship higher screened or SMD products to meet lower screened orders at our sole discretion unless specifically forbidden by customer contract.

Please contact your sales representative or the VPT Inc. Sales Department for more information concerning additional environmental screening and testing, different input voltage, output voltage, power requirement, source inspection, and/or special element evaluation for space or other higher quality applications.



SMD (STANDARD MICROCIRCUIT DRAWING) NUMBERS

Standard Microcircuit Drawing (SMD)	DVMSA28 Series Similar Part Number	
*T.B.D.	DVMSA28/H	

Do not use the DVMSA28 Series similar part number for SMD product acquisition. It is listed for reference only. For exact specifications for the SMD product, refer to the SMD drawing. SMD's can be downloaded from the DSCC website at http://www.dscc.dla.mil/programs/smcr/. The SMD number listed above is for MIL-PRF-38534 Class H screening, standard gold plated lead finish, and no RHA (Radiation Hardness Assurance) level. Please reference the SMD for other screening levels, lead finishes, and radiation levels.

CONTACT INFORMATION

To request a quotation or place orders please contact your sales representative or the VPT Inc. Sales Department at:

Phone: (425) 353-3010 **Fax**: (425) 353-4030

E-mail: vptsales@vpt-inc.com

All information contained in this datasheet is believed to be accurate, however, no responsibility is assumed for possible errors or omissions. The products or specifications contained herein are subject to change without notice.